

## **Objective**

To build and maintain a portfolio that represents the best relative value available based on the expected economic and market environment. We alter portfolio composition based on the liquidity constraints of the client. We look to add incremental return by taking advantage of market anomalies. Our goal is to outperform the Bloomberg Intermediate Govt/Credit Index and to rank in the upper quartile in a universe of our peers.

### Strategy

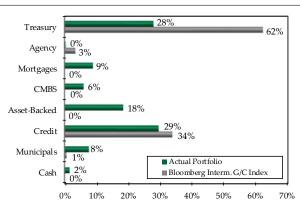
We seek total rate of return through the active management of all structural components of the portfolio; sector/ industry allocation, credit quality, liquidity, yield curve, maturity exposure and call structure. Our primary focus is issue selection and sector rotation. We attempt to buy credits or structure that should perform well in the current economic environment. We typically do not look to benefit from duration management.

### **Philosophy**

Fixed Income returns correlate to the economic cycle, so our portfolio strategy emanates from a detailed, ongoing assessment of the economy. Our bias is to maximize yield, but with great respect for the risk inherit in such a strategy. We believe over the long term, that maximizing yield and relative value with sensitivity to credit risk leads to higher returns.

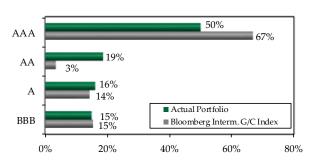
#### Minimum account size \$25 million.

Minimum commingled fund account size: \$5 million.

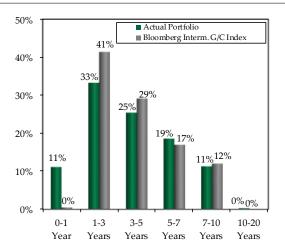




# Quality Distribution



# **Duration Distribution**



Disclosures: Distribution totals may not equal 100% due to rounding. The Actual Portfolio data shown represents a client portfolio that NIS believes to be representative of the NIS Intermediate Fixed Income management strategy. The Bloomberg Intermediate Government/Credit Index is comprised of all outstanding U.S. Treasury and Agency issues and investment grade credit bonds greater than one year, but less than ten years in maturity. Comparative data was provided by or compiled based on information gathered from Bloomberg which is a third party source. Although we believe this source is reliable, we have not independently verified any such information and make no representations or warranties as to the accuracy, timeliness or completeness of such information. All investments are subject to a risk of loss.

# **Portfolio Statistics**

|                    |                  | Bloomberg         |
|--------------------|------------------|-------------------|
|                    | Actual Portfolio | Interm. G/C Index |
| Average Yield      | 5.04             | 4.25              |
| Average Maturity   | 4.15             | 4.3               |
| Average Coupon     | 3.21             | 2.48              |
| Effective Duration | 3.61             | 3.85              |
| Average Quality    | AA-              | AA                |
| AUN                | 1 in Strategy:   | \$2.4 Billion     |

Accounts in Strategy: \$2.4 Accounts in Strategy: 107

# Portfolio Management Team

|                      |                      | Years  | Years of   |
|----------------------|----------------------|--------|------------|
|                      | Focus                | at NIS | Experience |
| Jason Berrie, CFA    | CIO, Credit          | 19     | 30         |
| Mark Anderson, CFA   | Strategist/Preferred | 22     | 29         |
| James Kaplan, CFA    | Lead PM - Structured | 14     | 41         |
| Barbara Schalla, CFA | Credit               | 31     | 38         |
| Vincent Russo, CFA   | Credit               | 8      | 24         |
| Lesly Barnes         | ABS                  | 15     | 20         |
| Stefan Martin        | CMBS                 | 5      | 23         |
| John Veternick       | Credit Analyst       | 8      | 8          |
| Stephen Smitley      | Municipal/Structured | 2      | 24         |
|                      |                      |        |            |