Core Fixed Income

As of March 31, 2025



Objective

To build and maintain a portfolio that represents the best relative value available based on the expected economic and market environment. We alter portfolio composition based on the liquidity constraints of the client. We look to add incremental return by taking advantage of market anomalies. Our goal is to outperform the Bloomberg Aggregate Index and to rank in the upper quartile in a universe of our peers.

Strategy

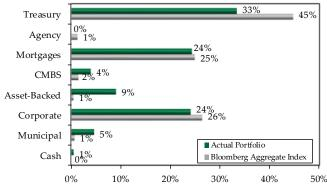
We seek total rate of return through the active management of all structural components of the portfolio; sector/ industry allocation, credit quality, liquidity, yield curve, maturity exposure and call structure. Our primary focus is issue selection and sector rotation. We attempt to buy credits or structure that should perform well in the current economic environment. We typically do not look to benefit from duration management.

Philosophy

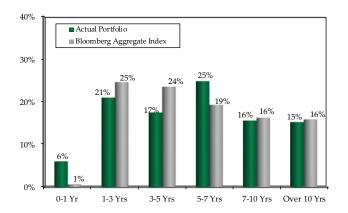
Fixed Income returns correlate to the economic cycle, so our portfolio strategy emanates from a detailed, ongoing assessment of the economy. Our bias is to maximize yield, but with great respect for the risk inherit in such a strategy. We believe over the long term, that maximizing yield and relative value with sensitivity to credit risk leads to higher returns.

Minimum account size \$25 million. Minimum commingled fund account size: \$5 million.

Sector Distribution

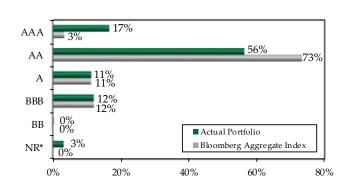


Duration Distribution



*NR are MBS securities that are investment grade and rated by Morningstar or Kroll Bond Rating Agency. Distribution totals may not equal 100% due to rounding. The Sample Portfolio data shown represents an actual portfolio that NIS believes to be representative of the NIS Core Plus Fixed Income management strategy. The Bloomberg Aggregate Index is unmanaged, comprised of all outstanding U.S. Treasury and Agency issues, investment grade credit bond issues, asset-backed securities and agency-sponsored, mortgage-backed securities greater than one year in maturity. Comparative data was provided by or compiled based on information gathered from Bloomberg which is a third party source. Although we believe this source is reliable, we have not independently verified any such information and make no representations or warranties as to the accuracy, timeliness or completeness of such information. All investments are subject to a risk of loss.

Quality Distribution



Portfolio Statistics

	Actual Portfolio	Bloomberg <u>Aggregate Index</u>
Average Yield	4.90	4.60
Average Maturity	8.25	8.38
Average Coupon	4.06	3.50
Effective Duration	5.94	6.09
Average Quality	AA-	AA

\$6.2 Billion Strategy AUM: Accounts in the Strategy:

Portfolio Managers

		Years at	Years of
	Focus	NIS	Experience
Jason Berrie, CFA	CIO, Credit	21	32
Mark Anderson, CFA	Strategist/Preferred	24	31
James Kaplan, CFA	Lead PM - Structured	16	43
Barbara Schalla, CFA	Credit	33	40
Vincent Russo, CFA	Credit	10	26
Lesly Barnes	ABS	17	22
Stefan Martin	CMBS	7	25
Stephen Smitley	Municipal/Structured	4	35